

Introduction

Logo

Color

Typography

Artwork

**Icons** 

**Print** 



## Introduction

Who we are and what we do.

BPI network (Business Performance Innovation Network) helps advance the understanding of business performance Innovation and its techniques, technologies, and processes in global enterprises. The Network brings together influential business line managers and senior executives overseeing enterprise finance, operations, and technology functions.

These guidelines define the basic elements of the BPI network brand.

There are very few rules, but please take time to read and understand how they work, and how they can be used to ensure a fresh and vital brand identity. It is crucial that the brand appears correctly and consistently in every communication.

Introduction

Logo

Color

Typography

Artwork

Icons

Print

# **Our Logo**

An instantly recognizable symbol of BPI forum, the logo is the most valuable asset of the brand. It is very important to reproduce logo correctly and consistently.



#### Introduction

Logo

Color

Typography

Artwork

**Icons** 

**Print** 

Web

#### **Preferred and Minimum Size**

Preferred size for BPI network is 0.85 inch measuring from the top to the bottom of the logo vertically.

The minimum size is defined to preserve logo readability. BPI network should never be used smaller than 0.5 inch vertically.







#### **Logo Positioning**

Clear Space is a minimum area around the logo that must remain clear of typography or any graphic element. The clear space is defined by the height of BPI logotype. The formula of clear space is shown here and applies to all sizes and versions of the logo.

#### Introduction

Logo

Color

Typography

Artwork

**Icons** 


Print

Web



In addition to allowing proper clear space around the logo, more space is needed when positioning the logo close to the edge of a page.





#### Logo variations and applications

BPI network logo should be used in full color whenever possible. Use reverse logotype signature when the dark background tint is more than 60%. Black or Grey logo - no lighter than 30% tint- can be used for monochromatic applications or if full color print is not available.

Introduction

Logo

Color

Typography

Artwork

**Icons** 

Print











#### Applications on white or colored background

The preferred color background for BPI network logo is white. If other than white background used, please make sure that all symbol colors contrast equally from the background. Background color tint should not exceed 30% and for darker colors 20%.

Introduction

Logo

Color

Typography

**Artwork** 

**Icons** 

Print

Web



©2009.Copyright BPI Network. All Rights Reserved.

#### Don't even consider it...

Logo is important, it needs to be protected. It should never be redrawn, stretched, taken apart or modified in any way. Avoid placing logo on a busy backgrounds that do not create enough contrast and compromise logo readability.

#### Introduction

Logo

Color

**Typography** 

**Artwork** 

**Icons** 

**Print** 

Web



Do not stretch the logo. Hold Shift/Alt keys when resizing.



Do not change color combination of the logo in any case.



Do not change proportions of the logo.



Never change or alter fonts in any way.



Do not apply gradients or filters to the logo.



Do not use any other color than black, white or grey if using monochromatic logo.



Never position logo on an angle



Never change position of the symbol and logotype.



Avoid adding effects to the logo such as gradients or outlines.



Avoid adding effects to the logo such as drop shadows or 3D effects.



Do not place logo on busy backgrounds that jeopardize logo readability.



Do not place logo on busy bacgrounds that interfere with logo readability and color.

#### Don't even consider it...

Logo is important, it needs to be protected. It should never be redrawn, stretched, taken apart or modified in any way. Avoid placing logo on a busy backgrounds that do not create enough contrast and compromise logo readability.

Introduction

Logo

Color

Typography

Artwork

**Icons** 

Print

Web



Do not use signature logotype separately from the logo. Type BPI NETWORK™ instead.



Avoid using full color symbol separately from the logo. Use enlarged, monochromatic or preferably reversed symbol if needed for design.



Avoid using symbol in other ways than indicated previously.

## Color

## And how we apply it.

In the BPI network palette 4 colors dominate supported with black, grey and white.

Introduction

Logo

Color

Typography

Artwork

**Icons** 

Print

Web

**BPI Blue** 

CMYK 88-65-45-32 RGB 36-70-90

Webhex 436071

**BPI** Turquoise

CMYK 64-30-37-2

RGB 99-146-150

Webhex 639296

**BPI Blue** 

CMYK 0-34-84-0

RGR 250-175-64

Webhex FAAF40

**BPI Blue** 

CMYK 0-70-100-0

RGB 255-110-0

Webhex FF6F00

**Black** 

Grey

CMYK 0-0-0-50

RGB 147-149-152

Webhex 939598

White

Don't forget white, it can be used very creatively.

#### **Color in Use**

Use color to highlight information and to create impact. Color application will look stronger if one color is used per page. Avoid using gradients and transparencies.

Introduction

Logo

Color

Typography

Photography

**Icons** 

Print



# Typography And Swiss font family.

Swiss is the main font family. Use different weights and sizes to communicate idea or to achieve bigger impact. Use Arial for web and Microsoft Office applications.

Introduction

Logo

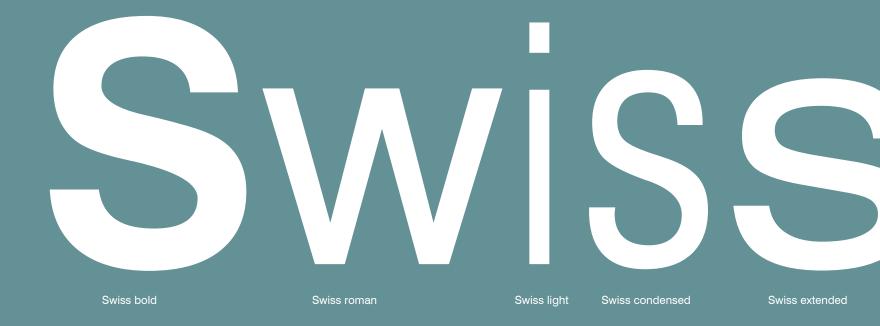
Color

Typography

Artwork

Icons

Print



## **Artwork**

And our image style.

BPI network brand uses images purposely to built on a theme or communicate an idea. The image style is colorful illustrated artwork.

Introduction

Logo


Color

Typogr

**Artwork** 

Icons

Print







## Web

### Our window to the world.

Introduction

Logo

Color

Typography

**Artwork** 

**Icons** 

Print

